The Role of the Public Sector in the National Transfer Accounts of Mexico

Iván Mejía Guevara

Mtro. Félix Vélez Fernández Varela

IDRC-ECLAC PROJECT

NATIONAL POPULATION COUNCIL-MEXICO (CONAPO)

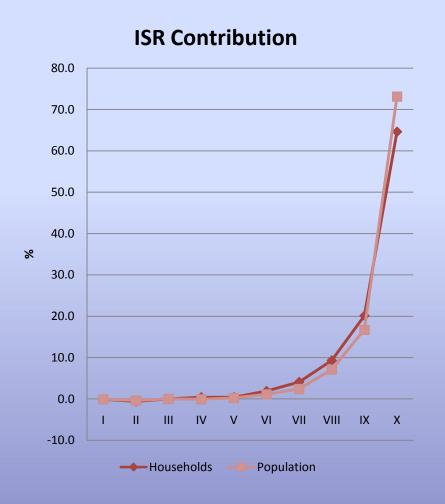
Sixth Annual National Transfer Accounts Workshop, January 9-10, Berkeley, California

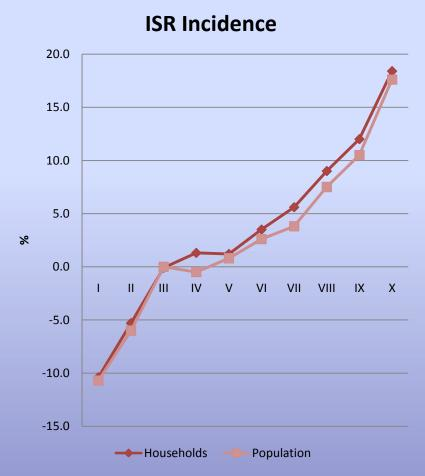
Outline

- I. Public Transfer Outflows
- II. Oil Revenues
- III. NTA Estimates

I. Public Transfer Outflows

Contribution for the Payment of Income Tax (ISR) by Income Deciles, Mexico 2004





Contribution for the Payment of SSC by Income Deciles, Mexico 2004

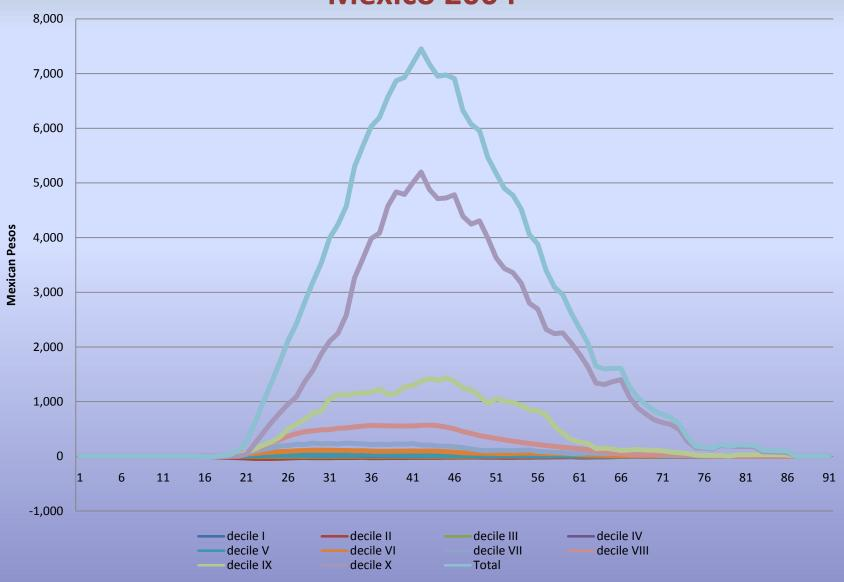




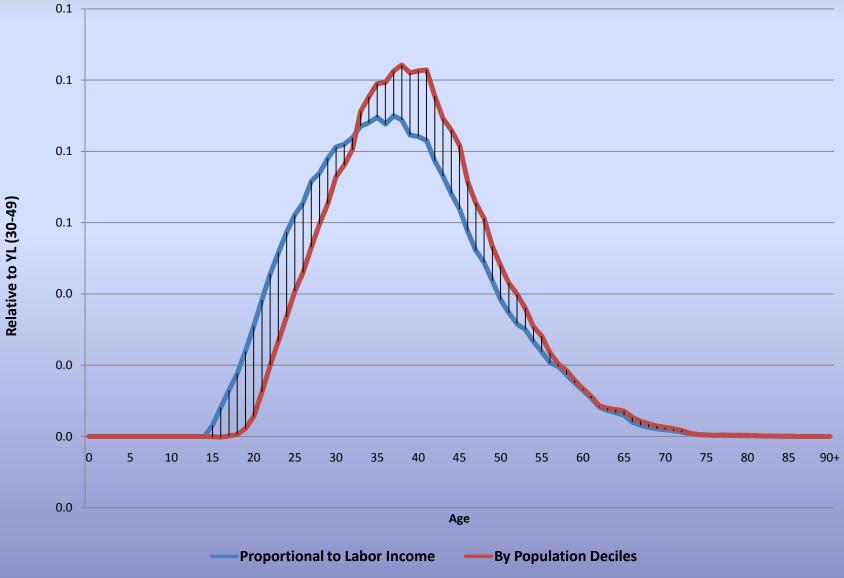
Macroeconomic Control for Income Tax by Income Deciles, Mexico 2004

Income decil	Contribution to ISR (%)	Macro control s (billion Mexican pesos)
I	-0.1	(232.3)
II	-0.6	(1,394.1)
III	0	
IV	0.4	929.4
V	0.4	929.4
VI	1.9	4,414.6
VII	4.1	9,526.3
VIII	9.3	21,608.4
IX	20.1	46,702.0
Х	64.6	150,097.0
Total	100.0	232,348.3

Age Profiles of Income Tax by Income Deciles, Mexico 2004

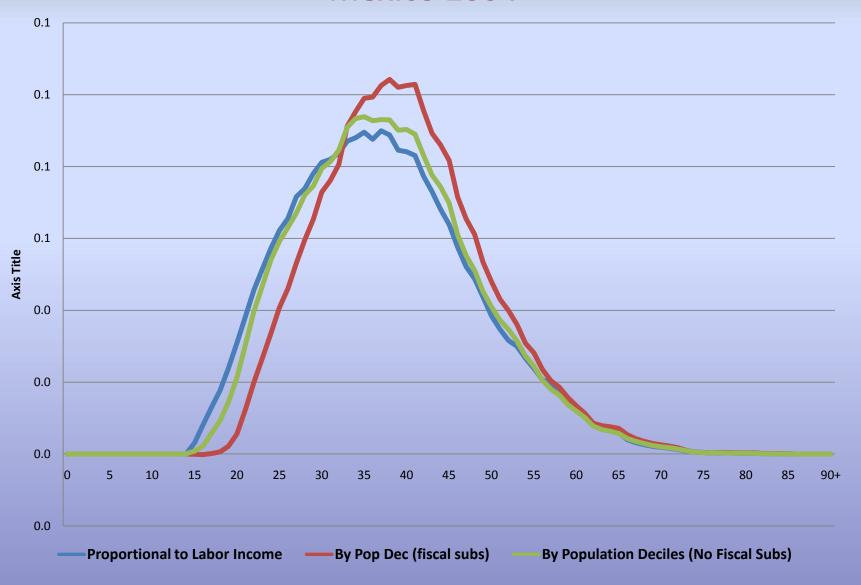


Age Profiles of Income Tax*, Mexico 2004

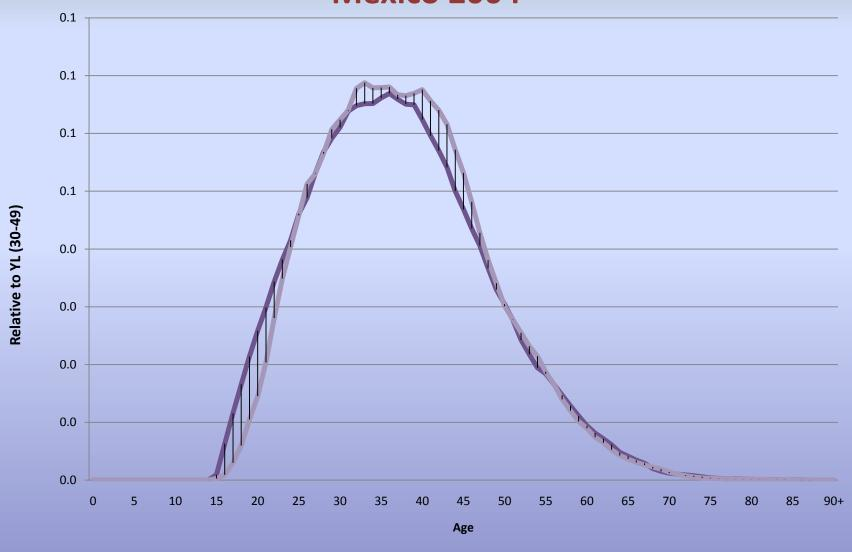


^{*} Includes fiscal subsidies to low income deciles' population.

Effects of Fiscal Subsidies on the Allocation of ISR, Mexico 2004



Age Profile of Social Security Contributions*, Mexico 2004

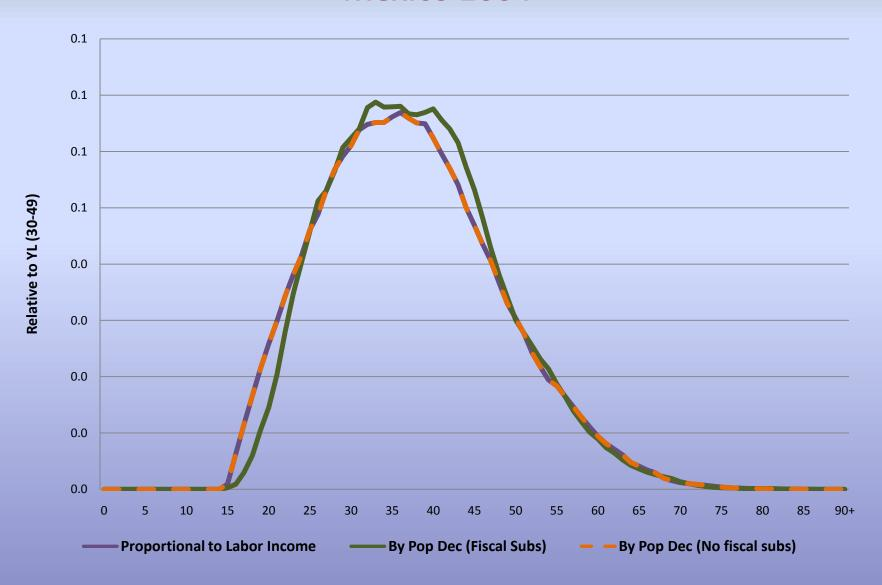


——Proportional to Labor Income

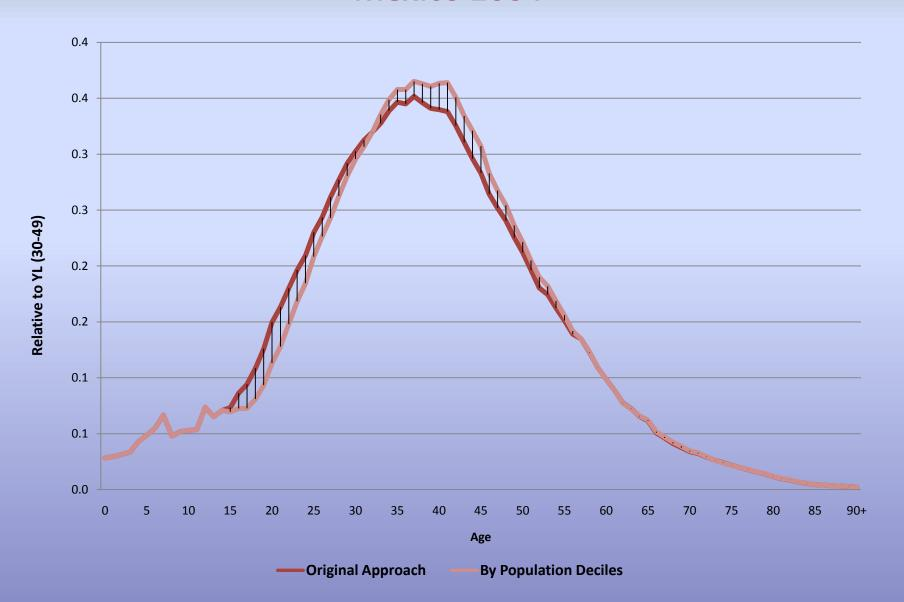
By Income Deciles

^{*} Includes fiscal subsidies to low income deciles' population.

Effects of Fiscal Subsidies on the Allocation of SSC, Mexico 2004

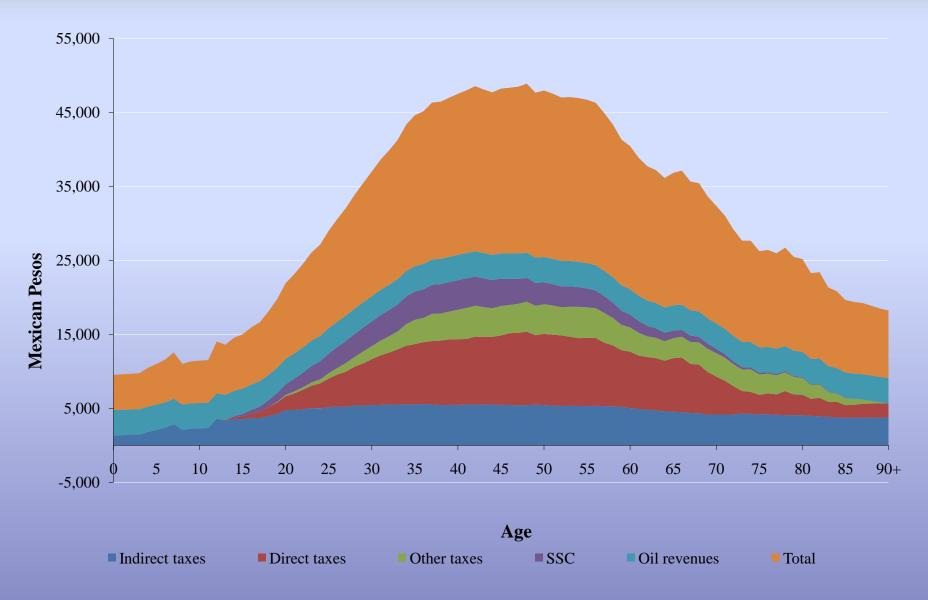


General Tax Profile, Mexico 2004



II. Oil Revenues

Public Outflows, Mexico 2004



Public Transfers Outflows: Treatment of Oil Revenues

Transfer Outflows	UN SNA	SNA – PEMEX	Labor Income	Asset Income	Consumption	Rest of the World
TOTAL	-1,509,858	-1,138,128	-572,264	-191,821	-373,306	-736
Taxes on production and imports [1]	-819,276	-447,545	-22,765	-18,696	-406,085	
Taxes on products	-777,816	-406,085	0	0	-406,085	
Value added type taxes (VAT)	-291,147	-291,147	0	0	-291,147	
Taxes and duties on imports excluding VAT	-29,693	-29,693	0	0	-29,693	
Export Taxes	-110,711	0	0	0	0	
Taxes on products except VAT, import	-346,264					
and export taxes		-85,245	0	0	-85,245	
Monopoly revenues and excise (tobacco and alcohol)	-31,911	-31,911	0	0	-31,911	
Excise tax (Gasoline)	-53,335	-53,335	0	0	-53,335	
Taxes on financial transactions	0	0	0	0	0	
Other	-261,019	0				
Other taxes on production	-41,460	-41,460	-22,765	-18,696	0	
Subsidies [1]	32,778	32,778	0	0	32,778	
Current taxes on income, wealth, etc.						
[2]	-405,474		· · · · · ·			
Taxes on income	-368,013				0	
Individual income tax	-194,888	,			0	
Corporate income tax	-173,126	-173,126	0	-173,126	0	
Other current taxes	-37,461	-37,461	-37,461	0	0	
Social contributions [2,3]	-175,415	-175,415	-175,415	0	0	
Employers' actual social contributions	-153,351	-153,351	-153,351	0	0	
Imputed social contributions	-22,065			0	0	
Other current transfer outflows [2]	-142,471	,		0	0	

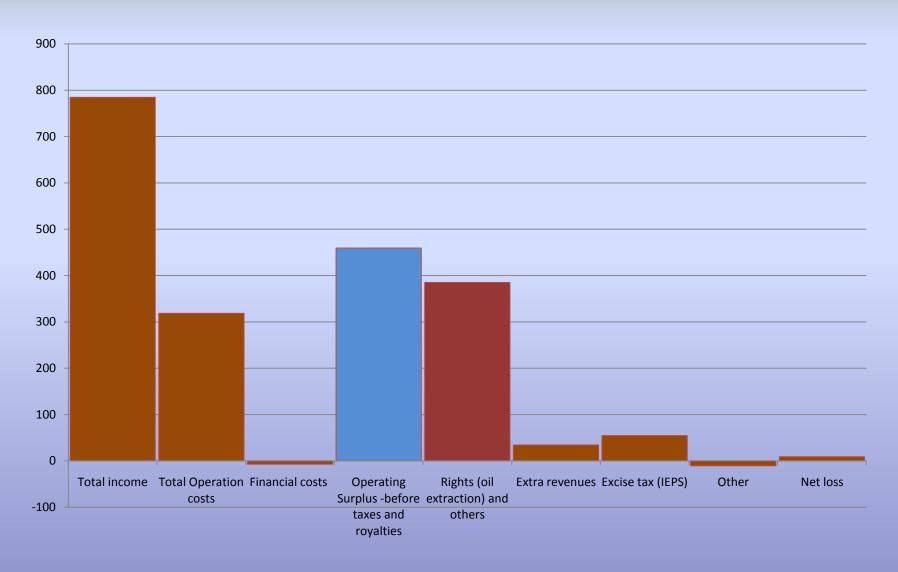
Taxes and Royalties of PEMEX

1. Royalties

- a) Tax to the extraction: 52.3% over cash flow resulting from the difference between oil sells and extraction costs
- b) Extraordinary: 25.5% (same base)
- c) Additional: 1.1% (same base)
- 2. Tax to oil revenues: Equivalent to ISR for corporations (35%)
- 3. Excise tax [Gasoline and diesel (IEPS)]
- 4. Value Added tax (VAT)
- 5. Excise Tax (IEPS): rates depend on: product, producer prices, geographical selling

NOTE: Total Taxes and Royalties: 60% of total sells to others.

PEMEX Operating Surplus and Net Loss



Reallocation of Oil Revenues: Public Property Income, Mexico 2004

Public Asset Income	UN SNA	SNA + PEMEX
Asset Income (total)	-64,032	307,698
Operating surplus, net	0	0
Property income, net	-64,032	307,698
Property inflows	123,623	495,354
Property outflows	-187,656	-187,656
Interest, net	-145,294	-145,294
Inflows	42,355	42,355
Outflows	-187,649	-187,649
Distributed income of		
corporations, net	71,086	71,086
Inflows	71,086	71,086
Outflows	0	0
Reinvested earnings on DFI, net	0	0
Inflows	0	0
Outflows	0	0
Property income to insurance		
policyholders	320	320
Inflows	320	320
Outflows	0	0
Rent, Net	9,856	381,586
Inflows	9,863	381,594
Outflows	-7	-7

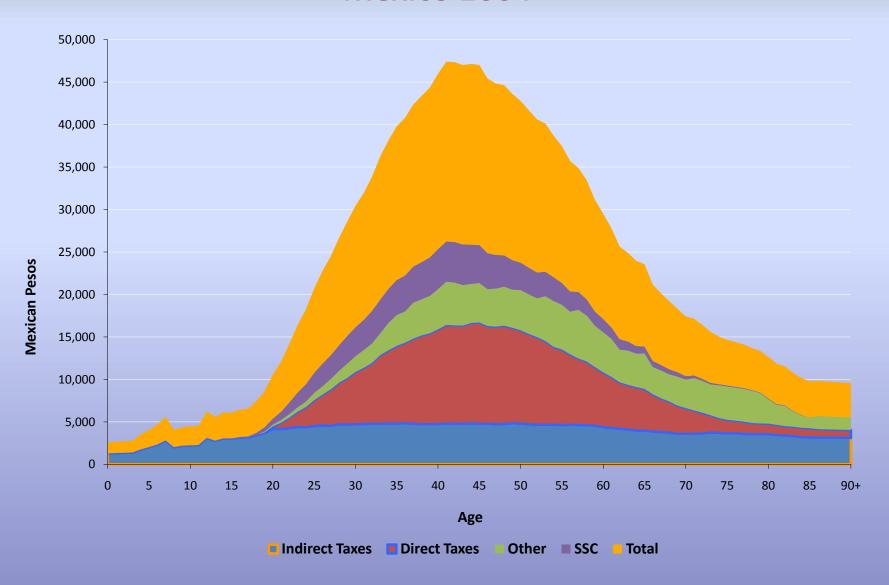
Reallocation of Oil Revenues: Private Property Income, Mexico 2004

Private Asset Income	UN SNA	SNA + PEMEX
Asset Income (total)	3,101,616	2,358,155
Capital income, net	3,173,129	2,801,399
Other taxes less subsidies on production	390,426	18,696
Property income, net	-71,513	-443,244
Property inflows	2,212,109	2,212,109
Property outflows	-2,283,622	-2,655,353
Interest, net	41,209	41,209
Inflows	467,430	467,430
Outflows	-426,221	-426,221
Distributed income of corporations, net	-91,793	-91,793
Inflows	1,686,806	1,686,806
Outflows	-1,778,598	-1,778,598
Reinvested earnings on DFI, net	-10,754	-10,754
Inflows	14,782	14,782
Outflows	-25,536	-25,536
Property income to insurance policyholders	-320	-320
Inflows	15,343	15,343
Outflows	-15,663	-15,663
Rent, Net	-9,856	-381,586
Inflows	27,748	27,748
Outflows	-37,603	-409,334

Transfers Surplus(+)/Deficit(-)

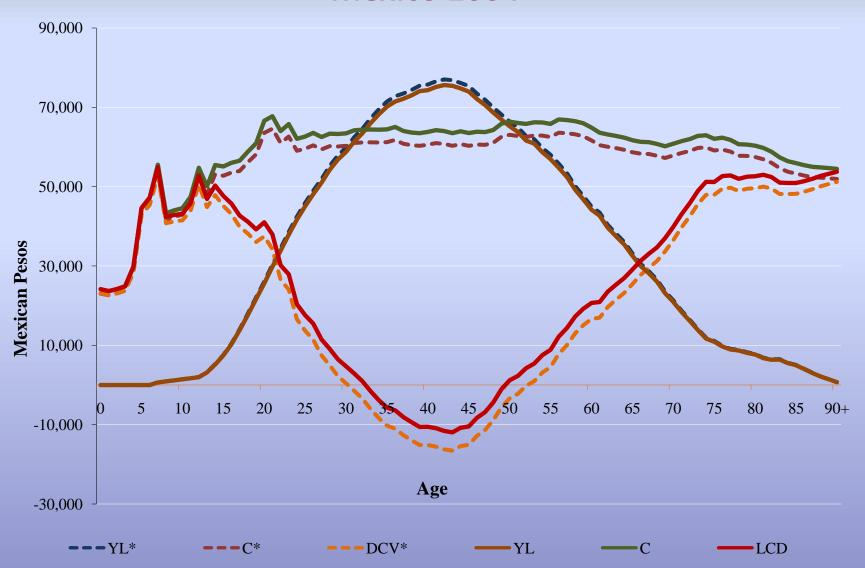
Structure of Public Flow Account		SNA	SNA	PEMEX
Public Transfers				
Net Public Transfers		0		0
Public Transfer Inflows		1,237,652		1,237,652
In-kind Transfer Inflows	913,971		913,971	
Cash Transfer Inflows	323,681		323,681	
Public Transfer Outflows		-1,237,652		-1,237,652
Taxes and Grants	-1,509,858		-1,138,128	
Transfers Surplus(+)/Deficit(-)	272,206		-99,525	
Public Asset-based Flows				
Public Asset-based Reallocations		-272,206		99,525
Asset Income, net		-64,032		307,698
Less: Public Saving		208,174		208,174

Public Outflows (withou Oil Revenues), Mexico 2004



III. NTA Estimates

Life Cycle Deficit: Treatment of Oil Revenues Mexico 2004

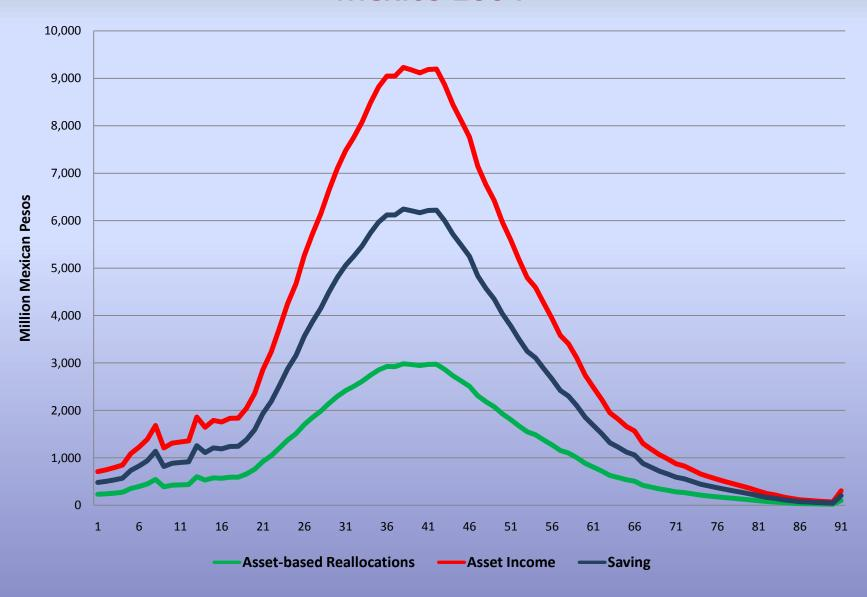


^{*} Treatment of oil revenues as indirect taxes and their functional classification as YL and asset income.

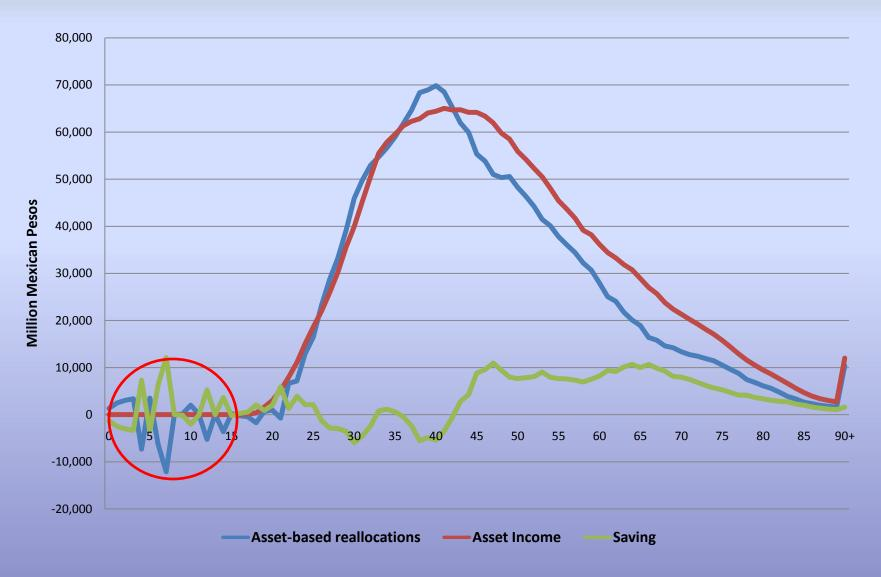
LCD vs. Net Transfers



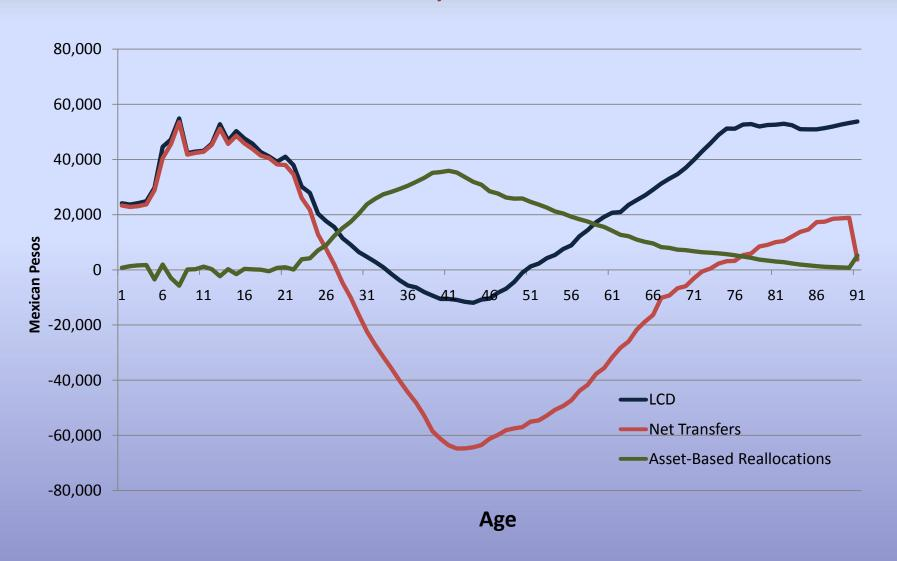
Public Asset-based Reallocations (Aggregate), Mexico 2004



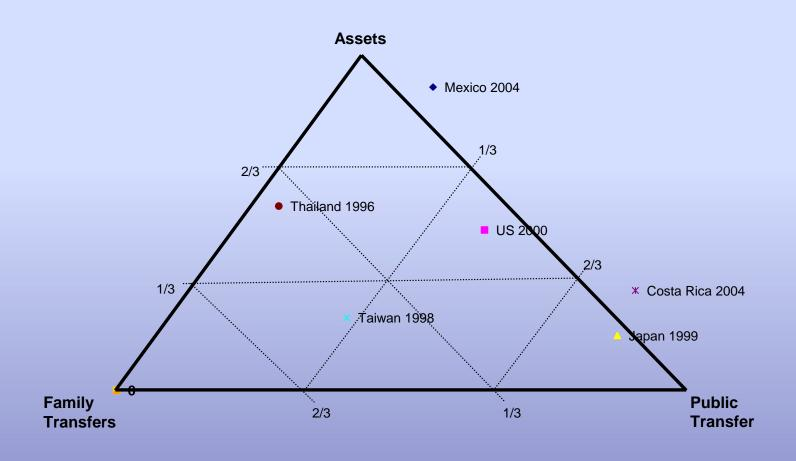
Private Asset-based Reallocations (Aggregate), Mexico 2004



Per Capita LCD, Net Transfers and Asset Based-Reallocations, Mexico 2004



Support of LCD for 65+



Future Work

- 1. Complete NTA estimates: 2000, 2002, 2005 and 2006
- 2. Generational Accounts 2004
- 3. Article for IDRC-ECLAC Project